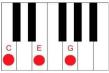
## Week 2 - Grade 5 #MusicConnectUs

Music

Overview:


Let's see what you remember about playing chords! What's the name? Is it Minor or Major?

HINT: Play a white key, skip and move to the right, skip and move to the right (3 notes at the same time) Like this:



Estimated Time: Approximately 20 minutes

**Explanation:** Enjoy an opportunity to play the chords from the "Cold Spring Alma Mater" The chords are listed above the melody. Like this:

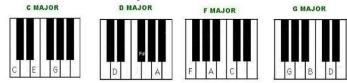


### Three quick things to know:

- 1. You can access a Virtual Piano here.
- 2. You can also use a piano, keyboard, or even the keyboard on Garage Band
- 3. You can also try playing the melody to the "School Song" (see next page)

#### Tasks:

Practice a few chords on your own first.



Practice playing the chords in order, with the song


#### **Extension:**

- You can also use the following link for more online learning fun with chords:
  - http://jamzone.littlekidsrock.org/lessons/intro-to-chords/
  - o http://jamzone.littlekidsrock.org/instrument/keyboard/
  - You can also make up your own song using chords

**Method of Communication:** Email me at <a href="mgruver@cbsd.org">mgruver@cbsd.org</a> and let me know if you have any questions, or send me a recording of you playing some chords even the school song!

# COLD SPRING ALMA MATER

GREGORY, GRUVER & OBERECKER GRUVER & OBERECKER



Try to play the melody to the "Cold Spring Alma Mater" (below or read the notes above)

G G G C C ^C ^C ^C ^C GG G G C C E E D C D

We are proud to be, Cold Spring Elementary We stand tall and strong to be true to thee

G G G C C ^C ^C ^C ^C GG G G C C CEE F# G F#

We are proud to be, Cold Spring Elementary We will try our best in everything we do

E E D D GG G G C C E E D DD A B

We are kind, responsible and positive, show respect to everyone

E E E D D D G G G G G D D E F# G

We are the Jaguars of Cold Spring Elementary, Hear us ROAR!